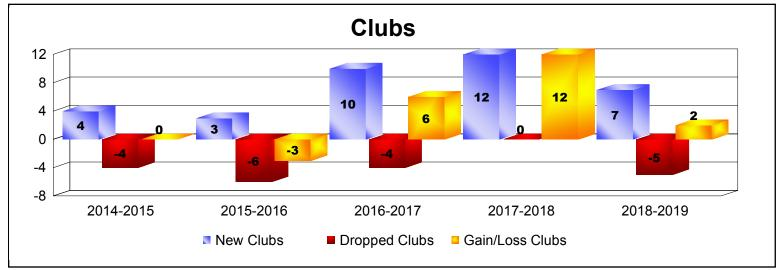
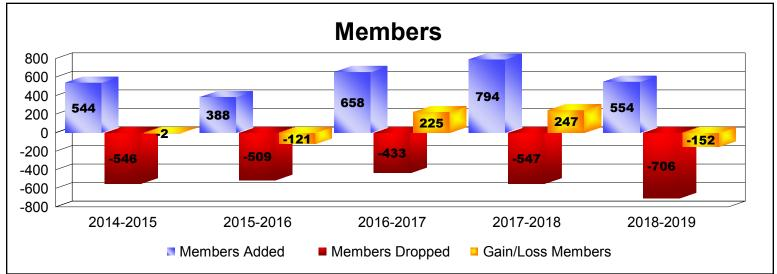
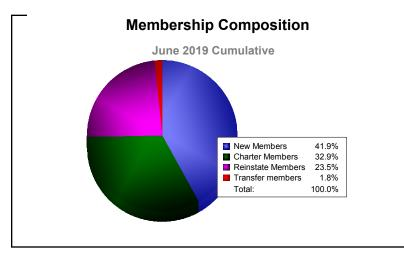
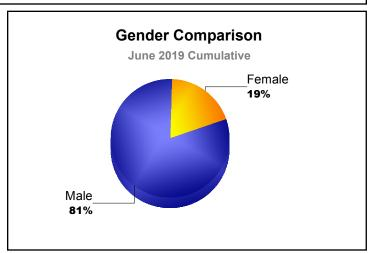
District 306 C1 As of June 2019 Cumulative

Year	New Clubs	Dropped Clubs	Gain/ Loss Clubs	New Members	Charter Members	Reinstate Members	Transfer Members	Total Member Added	Total Members Dropped	Gain/ Loss Members
2014-2015	4	-4	0	304	156	79	5	544	-546	-2
2015-2016	3	-6	-3	275	84	22	7	388	-509	-121
2016-2017	10	-4	6	303	267	67	21	658	-433	225
2017-2018	12	0	12	402	303	79	10	794	-547	247
2018-2019	7	-5	2	232	182	130	10	554	-706	-152
Average	7	-4	3	303	198	75	11	588	-548	39









MBR0065 Page 1 of 1 10/3/2019 3:09:29PM